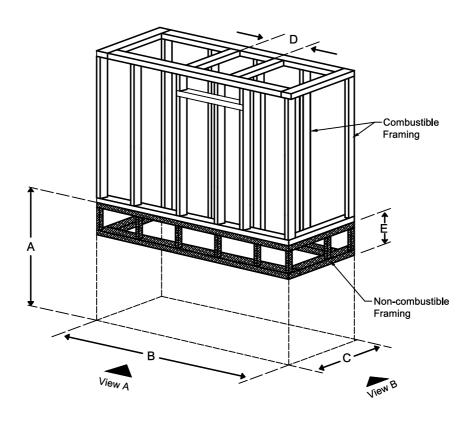
Framing Information: Island 130 (No Hood, No Base)



Framing Dimensions



Model	A	В	С	D	E
Island 130	49 1/8"	55 ³ ⁄ ₈ "	21 ½"	Refer to Vent Manufacturer's Firestop Dimensions	14 ½ ₆ "

Note: 1. Drawings are not to Scale

2. All dimensions in inches

3. No weight can be transferred to the fireplace. ALL FRAMING MUST BE

SELF-SUPPORTED.

Framing Information: Island 130 (No Hood, No Base) Framing Details Heat Release Heat Release 5/8" Type X Drywa**ll** on 5/8" Type X Drywall on Framing Exterior Framing Exterior Combustible Framing Non-Combustible Framing View B View A (required for double glass only) The valve can be moved Top View 36" from the center of the fireplace in any direction

Note: 1. Drawings are not to Scale

2. All dimensions in inches

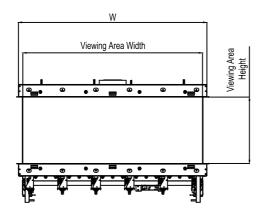
3. No weight can be transferred to the fireplace. ALL FRAMING MUST BE SELF-SUPPORTED.

Page 2 of 3

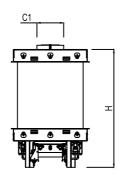
Framing Information: Island 130 (No Hood, No Base)



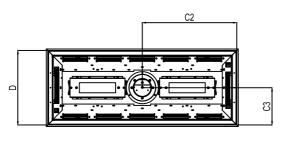
Fireplace Dimensions



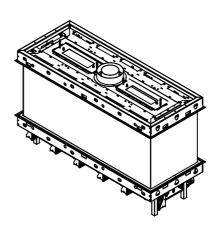
Front View



Side View



Top View



Model	(H) Height	(W) Width	(D) Depth	C1	C2	C3	Viewing Area	
							Front	Side
Island 130	34 5/8"	55 ³ ⁄8"	21 ½"	7 %"	27 ¹ / ₁₆ "	10 ¾"	53 ¼ ₆ " W X 19 ¹ ¼ ₆ " H	19 ¾ ₆ " W X 19 ¹ ¼ ₆ " H

Note: 1. Drawings are not to Scale

2. All dimensions in inches